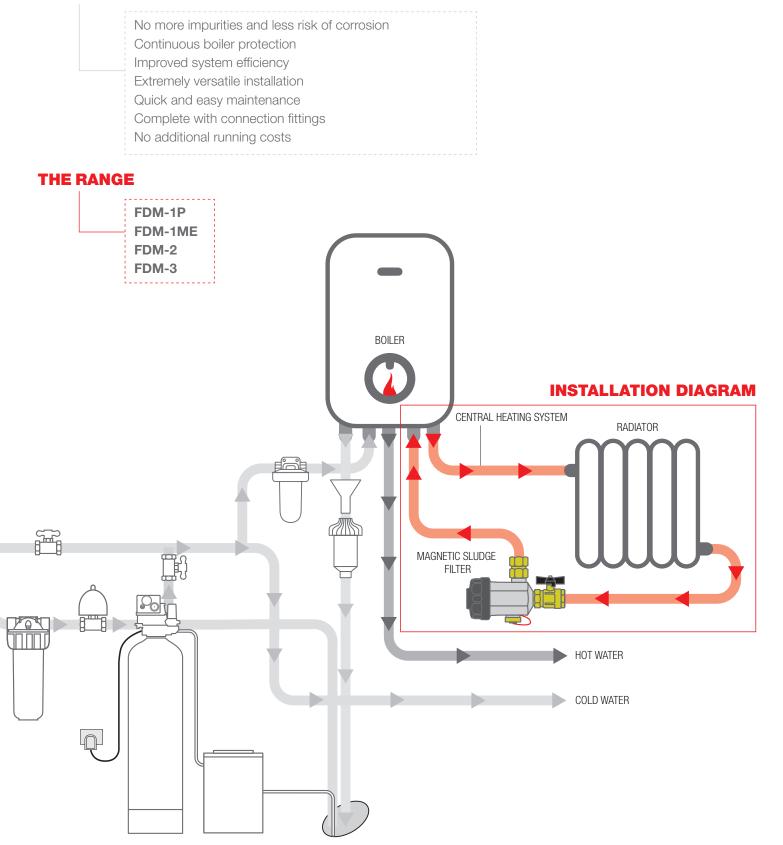
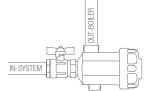


For heating systems that are **ALWAYS CLEAN** and boilers that are **ALWAYS EFFICIENT**

BENEFITS





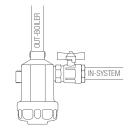


Super compact for small spaces EXCLUSIVELY FOR DOMESTIC BOILERS with power up to 35 KW

The FDM-1P magnetic sludge filter can be installed in various ways. Where space under the boiler is limited, it can be installed with the main body horizontal and the cap facing forward.

If there is sufficient space, the FDM-1P can be installed with the body vertical and the cap facing down.

To change the direction of installation, simply reverse the positions of the rotary connection to the boiler and the ball valve, and turn the filter body through 90°. The FDM-1P comes complete with ball valve and brass rotary fitting.



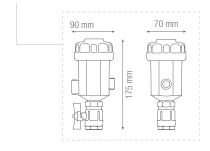
OPERATING CONDITIONS

Compatible fluids: water, water + glycol Max. operating pressure: 3 bar at 90°C (43 psi at 194°F)
Operating temperature: 4 to 90°C (39.2 to 194°F)

TECHNICAL SPECIFICATIONS

Body and cap Filter cartridge Filtration ratin Ball valve: CV Rotary fitting: O-rings: EPDI Drain plug: CV Magnet: NdFe Magnet housi	V 617 N brass CW 617 N brass M W 614 N brass - 1 eB - 4500 Gauss	8 polyamide ess steel
CODE	MODEL	IN/OUT FITTINGS
RE6170110	FDM-1P	3/4" BRASS

DIMENSIONS





ACCESSORIES INCLUDED

wrench for FDM-1P



OPTIONAL ACCESSORY 3/4" F-F 90° valve CODE AA7120045



13 | Heating and DHW System Protection