

A complete line of products for the **PROTECTION** of WATER HEATERS and HEATING LOOPS



01 PROTECTION KIT

Choose the Kit that best matches your needs and start protecting your boiler and heat pump now!



WATER

WATER FILTRATION FOR CLOSED CIRCUIT HEATING SYSTEMS Protect your central heating system against ferrous debris



ACIDIC CONDENSATE NEUTRALISATION Neutralise the acidic condensate produced by your condensing boiler



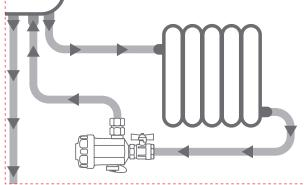
O DOMESTIC HOT WATER TREATMENT Prevent limescale formation

FLUSHING and PROTECTION FOR WATER HEATERS and HEATING LOOPS Eliminate limescale and fouling from your pipes

CONTENTS



PROTECTION KIT	page 5
BOILER KIT 360 FDN - BOILER PROTECTION KIT	
BOILER KIT 360 FDH - BOILER PROTECTION KIT	page 8
BOILER KIT 360 FD - BOILER PROTECTION KIT	page 9
 BOILER KIT 360 FH - BOILER PROTECTION KIT	page 10
HEAT PUMP KIT 360 - HEAT PUMP PROTECTION KIT	page 12



WATER FILTRATION FOR HEATING LOOPS page 13

	FDM-1P	page	15
	FDM-ME	page	16
	FDM-2	page	17
	FDM-3	page	18

ACIDIC CONDENSATE NEUTRALISATION page 19

迫

NEUTRAL COND page 21 NEUTRAL MINI..... page 22 NEUTRAL 350..... page 23 DOMESTIC HOT WATER TREATMENT Ð Por

DOSAPLUS DOSAPLUS DOSAPLUS DOSAPLUS DOSAPLUS DOSAPLUS	21-22. 1-2 21TA-1TA 23-24. 3-4. 13-14 33.	page 26 page 27 page 28 page 29 page 30 page 31 page 32
	33 5N-6N-7N	

page 24

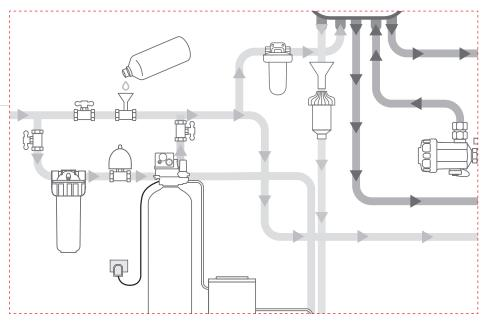
WATER SOFTENERSpage 3JUPITER ATLpage 3JUPITER AVLpage 3JUPITER CABpage 3HELIOS EVOpage 3	ge 35 ge 36 ge 37
--	-------------------------

FLUSHING AND PROTECTION FOR WATER HEATERS AND HEATING LOOPS page 39



CHEMICAL PRODUCTS for protection

and maintenance of heating loops	page 40
AFICLEAN	page 41
AFIOX	page 42
DICAL	page 43
NEUTRAL	page 44
CHEMICAL PRODUCTS for protection	
of water heaters	page 45
POLIPHOS L	page 46







Choose the kit that meets your needs

BoilerKit360_FDN BoilerKit360_FDH BoilerKit360_FD BoilerKit360_FH HeatPumpKit360



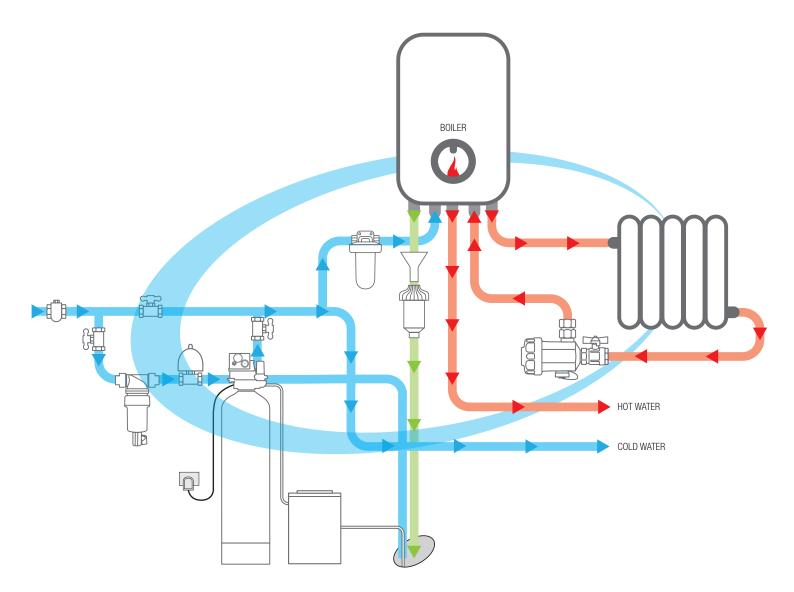
Choose the kit best suited to eliminating or preventing the problems caused by limescale and corrosion

BENEFITS

Eliminate or prevent problems with a single product
Easy to select thanks to illustrated packaging
Various kits available depending on the problem to be solved

THE RANGE

BOILER KIT 360 FDN
BOILER KIT 360 FDH
BOILER KIT 360 FD
BOILER KIT 360 FH
······





BOILERKIT360 | FDN

KIT SALVACALDAIA

COMPLETE PROTECTION FOR YOUR BOILER AND HEATING SYSTEM

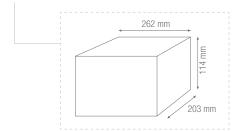
Specially designed for the COMPLETE protection of water heaters and heating loops, consisting of: FDM-1 - magnetic sludge filter; DOSAPLUS - proportional dosing unit for powder polyphosphates; NEUTRAL MINI - acidic condensate neutraliser for condensing boilers.

Each of these products serves a specific purpose in the system. FDM-1 eliminates ferrous debris from heating loops, and is installed at the return to the boiler immediately after the last radiator. DOSAPLUS protects the boiler against limescale and fouling, improving heating efficiency and significantly reducing energy consumption. NEUTRAL MINI treats the acidic condensate produced by condensing boilers, neutralising it before it enters the drain.

PACKAGING



DIMENSIONS



BOILERKIT360 | FDN





Dilerkit360 | FDH R

KIT SALVACALDAIA

COMPLETE PROTECTION FOR YOUR BOILER AND HEATING SYSTEM

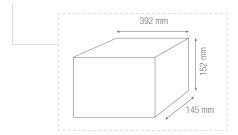
Specially designed for the COMPLETE protection of water heaters and heating loops, consisting of: FDM-1P - magnetic sludge filter; DOSAPLUS 3 - proportional dosing unit for powder polyphosphates; HYDROPUL - cleaning filter.

Each of these products serves a specific purpose in the system. FDM-1P eliminates ferrous debris from heating loops, and is installed at the return to the boiler immediately after the last radiator. DOSAPLUS 3 protects the boiler against limescale and fouling, improving heating efficiency and significantly reducing energy consumption. The HYDROPUL filter is designed to filter water at the point of entry into the system. It features a current-flow washing system that greatly facilitates cleaning of the filter cartridge. To discharge dirt, all you need to do is open the ball valve drain at the bottom of the filter.

PACKAGING



DIMENSIONS



BOILERKIT360 | FDH





BOILERKIT360 | FD

KIT SALVACALDAIA

COMPLETE PROTECTION FOR YOUR BOILER AND HEATING SYSTEM

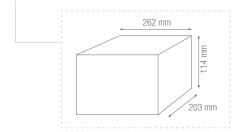
Specially designed for the COMPLETE protection of water heaters and heating loops, consisting of: FDM-1 - magnetic sludge filter; DOSAPLUS - proportional dosing unit for powder polyphosphates.

Each of these products serves a specific purpose in the system. FDM-1 eliminates ferrous debris from heating loops, and is installed at the return to the boiler immediately after the last radiator. DOSAPLUS protects the boiler against limescale and fouling, improving heating efficiency and significantly reducing energy consumption.

PACKAGING



DIMENSIONS









BOILERKIT360 | FH

COMPLETE PROTECTION FOR YOUR BOILER AND HEATING SYSTEM

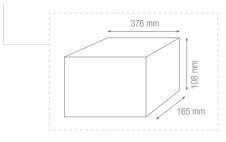
Specially designed for the COMPLETE protection of water heaters and heating loops, consisting of: FDM-1P - magnetic sludge filter; HYDROPUL - cleaning filter.

Each of these products serves a specific purpose in the system. FDM-1P eliminates ferrous debris from heating loops, and is installed at the return to the boiler immediately after the last radiator. The HYDROPUL filter is designed to filter water at the point of entry into the system. It features a current-flow washing system that greatly facilitates cleaning of the filter cartridge. To discharge dirt, all you need to do is open the ball valve drain at the bottom of the filter.

PACKAGING



DIMENSIONS



BOILERKIT360 | FD





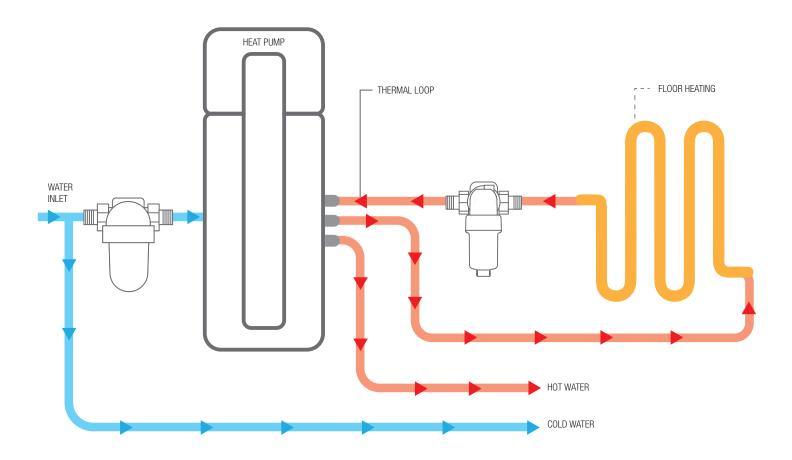
Choose the kit best suited to eliminating or preventing the problems caused by limescale and corrosion and to prevent breakage or failure

BENEFITS

Maximum efficiency and maximum thermal performance of the system
Energy savings
Reduced maintenance costs
Longer-lasting plant

THE RANGE

HEAT PUMP KIT 360





HOME HEAT PUMP PROTECTION

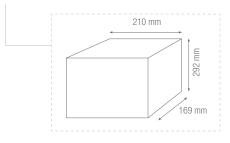
Kit designed specifically for heat pump protection, consisting of: FDM-3 - magnetic sludge filter; DOSAPLUS 7N - proportional dosing unit for powder polyphosphates.

Each of these products serves a specific purpose in the system. FDM-3 eliminates ferrous debris in the circuit, and is installed on the hot water return line. DOSAPLUS 7N protects the circuit against limescale and fouling, improving heating efficiency and significantly reducing energy consumption; it is installed on the cold water inlet line.

PACKAGING



DIMENSIONS



HEAT PUMP KIT 360





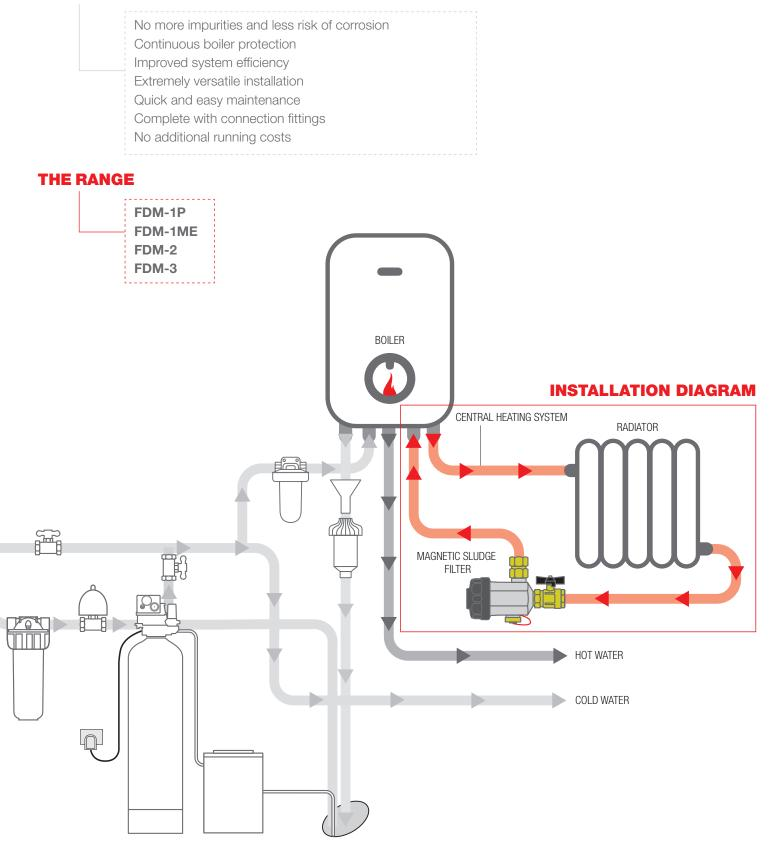
Magnetic Sludge Filters

FDM-1ME FDM-2 FDM-3

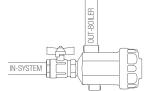


For heating systems that are **ALWAYS CLEAN** and boilers that are **ALWAYS EFFICIENT**

BENEFITS





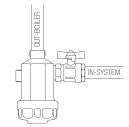


Super compact for small spaces **EXCLUSIVELY FOR DOMESTIC BOILERS with power up to 35 KW**

The FDM-1P magnetic sludge filter can be installed in various ways. Where space under the boiler is limited, it can be installed with the main body horizontal and the cap facing forward.

If there is sufficient space, the FDM-1P can be installed with the body vertical and the cap facing down.

To change the direction of installation, simply reverse the positions of the rotary connection to the boiler and the ball valve, and turn the filter body through 90°. The FDM-1P comes complete with ball valve and brass rotary fitting.



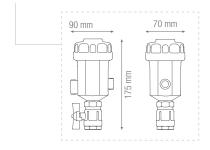
OPERATING CONDITIONS

Compatible fluids: water, water + glycol Max. operating pressure: 3 bar at 90°C (43 psi at 194°F)
Operating temperature: 4 to 90°C (39.2 to 194°F)

TECHNICAL SPECIFICATIONS

3/4" plastic fittings: Reinforced PA66 polyamide Body and cap: Reinforced PA66 polyamide Filter cartridge: AISI 304 L stainless steel Filtration rating: 500 µm Ball valve: CW 617 N brass Rotary fitting: CW 617 N brass O-rings: EPDM Drain plug: CW 614 N brass - 1/2" Magnet: NdFeB - 4500 Gauss Magnet housing: CW 617 N brass / AISI 304 stainless steel Magnet holder: Polypropylene
CODE MODEL IN/OUT FITTINGS RE6170110 FDM-1P 3/4" BRASS

DIMENSIONS





ACCESSORIES INCLUDED

wrench for FDM-1P



OPTIONAL ACCESSORY 3/4" F-F 90° valve CODE AA7120045



15 | Heating and DHW System Protection



With removable magnet - Super compact for small spaces EXCLUSIVELY FOR DOMESTIC BOILERS with power up to 35 KW

FDM-1ME is a compact and easy-to-install magnetic sludge filter, suitable for protecting boilers from magnetic and non-magnetic particles that may form during the normal operation of a heating system. Ferrous residues, algae, mud, and sand that can cause malfunctions and breakages will be easily removed.

The special shape and small size allow maintenance to be carried out while the filter is mounted: the magnet placed inside the FDM-1ME can be simply extracted by unscrewing the magnet cap, enormously facilitating the cleaning operations.

OPERATING CONDITIONS

· · · · · · · · · · · · · · · · · · ·
Compatible fluids: water, water + glycol
Max. operating pressure: 3 bar at 90°C (43 psi at 194°F)
Operating temperature: 4 to 90°C (39.2 to 194°F)

TECHNICAL SPECIFICATIONS

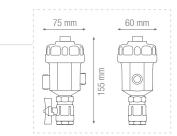
3/4" plastic fittings: Reinforced PA66 polyamide Body: Reinforced PA66polyamide. Cap with magnet holder: Reinforced PA66polyamide. Filter cartridge: AISI 304 L stainless steel Ball valve: CW 617 N Brass. Swivel joint: CW 617 N. brass O-rings: EPDM. Discharge cap and magnet cap: Brass CW 614 N. Magnet: NdFeB - 4500 Gauss. Magnet container: stainless steel AISI 316. Screws: stainless steel AISI 304/316 Filter rate: 500 μm.

3/4" BRASS

FDM-1ME

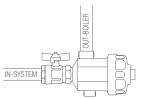


DIMENSIONS



RE6170181





H IN-SYSTEM

DUT-BOILER



Designed for easy in-line installation FOR DOMESTIC BOILERS with power up to 35 KW

The FDM-2 magnetic sludge filter is available in the following variants: **FDM 2/A plastic 3/4" and 1" - FDM 2/B brass 3/4" - FDM 2/C brass 1".** Totally reliable and ideal for in-line installation. A larger magnet and magnet holder than on the FDM-1P remove a greater quantity of magnetic particles.

OPERATING CONDITIONS

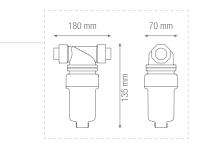
Compatible fluids: water, water + glycol
Max. operating pressure: 3 bar at 90°C (43 psi at 194°F)
Operating temperature: 4 to 90°C (39.2 to 194°F)

TECHNICAL SPECIFICATIONS

	3/4" and 1" plas PA66 polyamide	0		
FDM-2/B: 3	FDM-2/B: 3/4" brass fittings: CW 617 N brass			
FDM-2/B: 1" brass fittings: CW 617 N brass				
Body and cap: Reinforced PA66 polyamide				
Filter cartrid	ge: AISI 304 L s	stainless steel		
Filtration rati	ing: 500 µm			
O-rings: EPI	DM			
Drain plug: CW 614 N brass - 3/4"				
Magnet: Nd	FeB - 4500 Ga	IUSS		
0		N brass / AISI 304 stainless steel		
0	der: Polypropyle			
CODE	MODEL	IN/OUT FITTINGS		
DE0170100	EDM 04			

CODE	MODEL	IN/OUT FITTINGS
RE6170120	FDM-2A	3/4" - 1" PLASTIC
RE6170121	FDM-2B	3/4" BRASS
RE6170122	FDM-2C	1" BRASS

DIMENSIONS

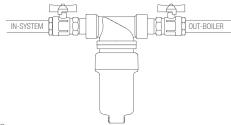




OPTIONAL ACCESSORY









Follows all pipe slopes FOR DOMESTIC BOILERS with power up to 35 KW

The FDM-3 magnetic sludge filter adapts to all requirements. Thanks to a special rotary fitting, it can be installed in sloping pipes and can even compensate for misalignment. A larger magnet and magnet holder than on the FDM-1P remove a greater quantity of magnetic particles. Also included:

- Metal clip for quicker removal and cleaning.
- Threaded end cap for bleeding and adding chemical additives for system protection and/or maintenance.

OPERATING CONDITIONS

Compatible fluids: water, water + glycol
Max. operating pressure: 3 bar at 90°C (43 psi at 194°F)
Operating temperature: 4 to 90°C (39.2 to 194°F)

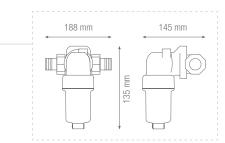
TECHNICAL SPECIFICATIONS

Fully rotat	able plastic fitting	ngs, 3/4" and 1": Reinforced PA66 polyamide
Body: Rei	nforced PA66 pc	olyamide
Filter cartr	idge: AISI 304 L	_ stainless steel
Filtration r	ating: 500 µm	
O-rings: E	0 1	
0	: CW 614 N bra	ass - 3/4"
	ldFeB - 4500 Ga	
0		N brass / AISI 304 stainless steel
0	older: Polypropyl	
0	ng cap: CW 614	*
	0 1	04 stainless steel
Looking o	10 / 10/10/ 00/ 00	
0005	MODEL	
CODE		IN/OUT FITTINGS

RE6170130 FDM-3

3/4" - 1" PLASTIC





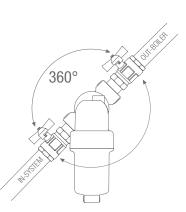




OPTIONAL ACCESSORY 3/4" F-F 90° valve

CODE AA7120045





METAL CLIP

CAP FOR BLEEDING AND FILLING CHEMICAL ADDITIVES

ACIDIC CONDENSATE NEUTRALISATION

Neutralising Filters

NEUTRAL COND NEUTRAL MINI NEUTRAL 350

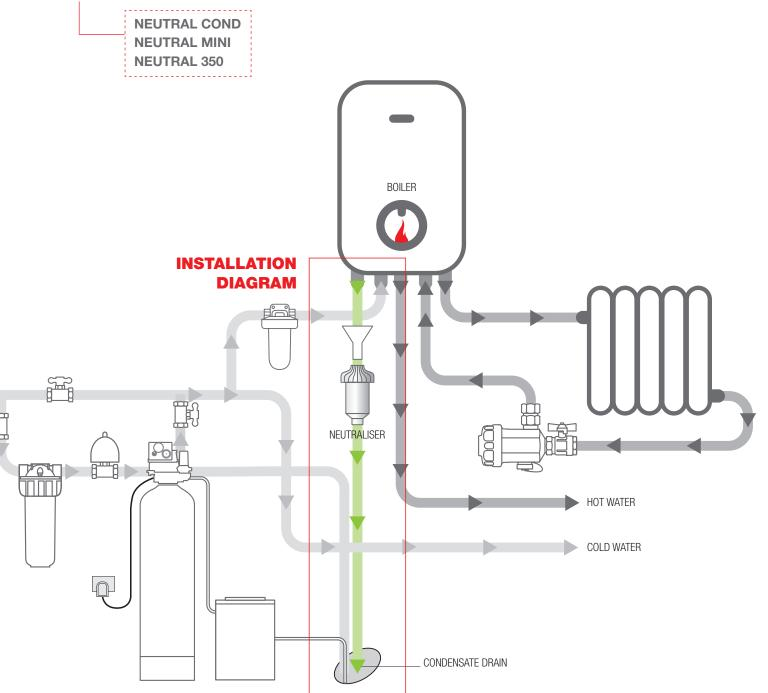


SAVINGS and RESPECT FOR THE ENVIRONMENT from the same product!

BENEFITS

Effective neutralisation of acidic condensate
Quick and easy installation
Easy cleaning and maintenance
Suitable for all condensing boilers
Does not interfere with boiler operation
·

THE RANGE



P NEUTRALCOND

Version with cartridge in neutralising material FOR CONDENSING BOILERS up to 100 KW

NEUTRAL COND is a neutralising filter for treating up to 10-12 litres/hour of acidic condensate produced by condensing boilers. The filter is installed in the drain line and is easy to maintain. All you need to do is replace the neutralising cartridge (P 10 COND) when exhausted.

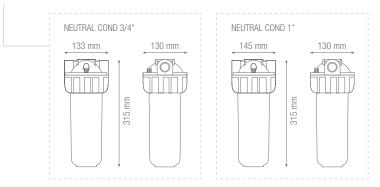
OPERATING CONDITIONS

Maximum operating pressure: 3 bar (43 psi)
Maximum operating temperature: 55°C (131°F)
Minimum operating temperature: 4°C (39.2°F)

TECHNICAL SPECIFICATIONS

1	O-ring: VITON		
	Bleed valve: p Cartridge: Poly	olypropylene body, O-ring: VIT ystyrene	ON
	CODE	MODEL	IN/OUT FITTINGS
	RE6170141	NEUTRAL COND 3/4"	3/4"
	RE6170142	NEUTRAL COND 1"	1"

DIMENSIONS





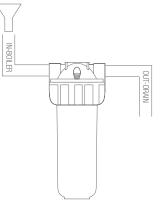
ACCESSORY INCLUDED

pH test kit (strips) CODE RE8000015



REFILL P 10 COND cartridge CODE RE6170152







Version with quick refilling FOR CONDENSING BOILERS up to 35 KW

NEUTRAL MINI is a neutralising filter for treating up to 4 litres/hour of acidic condensate produced by domestic condensing boilers. The filter is installed in the drain line and is extremely easy to maintain. All you need to do is refill the neutralising agent when exhausted. The neutralising agent is available in bags of 100 grams each (single dose) and in tubs of 500 grams.

The filter comes with special hose fittings and wall mounting clips.

To verify the proper operation of the filter, simply measure the pH of the neutralised condensate leaving the filter (pH test kit included in the box).

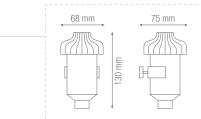
OPERATING CONDITIONS

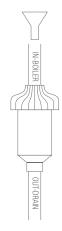
,
Maximum operating pressure: 3 bar (43 psi)
Maximum operating temperature: 55°C (131°F)
Minimum operating temperature: 4°C (39.2°F)

TECHNICAL SPECIFICATIONS

O-ring: EPD		ypropylene
Hose fitting	NYLON	
CODE		IN/OUT FITTINGS
RE6170140	NEUTRAL MINI	3/4" with hose fittings

DIMENSIONS



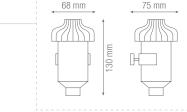


REFILLS 100 g single dose bag Pack of 6 bags CODE RE6170150




500 g tub CODE RE6170151











NEUTRAL350 NEW

Version equipped with ready-to-use refill FOR CONDENSING BOILERS up to 350 KW

It is good practice to provide for the neutralization of acidic condensate discharged from boilers. The condensate introduced into the NEUTRAL 350 follows a mandatory path through a mixture of inert materials, which perform two different functions: the first is the absorption of nitrates and sulfates, and the second is the pH adjustment. The acidity of the condensate can be controlled using the pH test kits.

OPERATING CONDITIONS

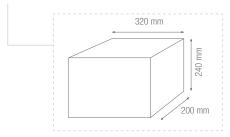
No. 1 Els. Dels. 05.000 ///. (0.0052///.)
Maximun Flow Rate: 35.000 l/h (0,035 m ³ /h)
Maximum operating temperature: 55°C (131°F)
Minimum operating temperature: 4°C (39.2°F)

TECHNICAL SPECIFICATIONS

	P - Polypropylene	9		
Body: Pl	E - Polyethylene			
Hose fitt	ing: PVC - Polyvin	iyl Chloride		
Media: S	Semi-calcined Dolo	omite granulate		

CODE		IN/OUT FITTINGS
RE6170143	NEUTRAL 350 KW	1" M

DIMENSIONS









04 DOMESTIC HOT WATER TREATMENT

Proportional dosing systems

Water softeners UPITER HELIOS EVO

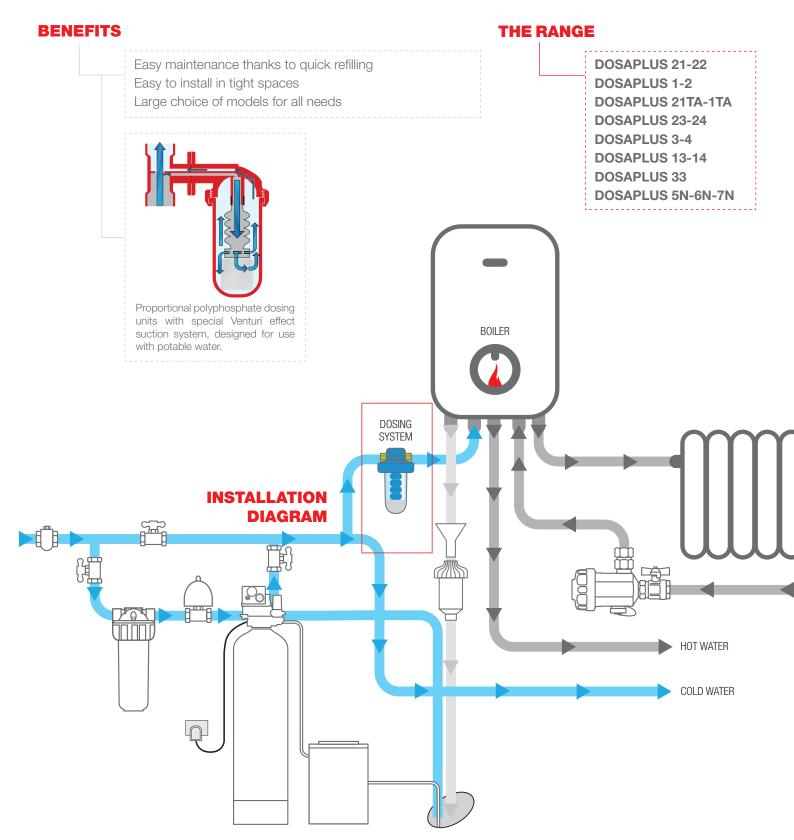


RELIABLE and COMPACT for use in tight spaces

designed according to:

- UNI EN 14812:2007 - Water conditioning equipment inside buildings - Chemical dosing systems - Pre-set dosing systems - Requirements for performance, safety and testing.

- UNI EN 1210:2005 - Chemicals used for treatment of water intended for human consumption - Sodium tripolyphosphate .



DOSAPLUS21-22

with brass head and female rotary fittings **FOR DOMESTIC BOILERS up to 35 KW**

DOSAPLUS 21 and DOSAPLUS 22 are proportional dosing units for quick refilling with POLIPHOS A. They are designed for installation directly at the point of use, under the domestic boiler, to treat water with hardness below 35°f. A special brass head and rotary fittings allow these units to be installed either horizontally or vertically. Both models feature screws for adjusting the dosage of polyphosphates into the water.

OPERATING CONDITIONS

Maximum operating pressure: 8 bar (116 psi) Maximum operating temperature: 45°C (113°F)
Minimum operating temperature: 4°C (39.2°F) Total maximum hardness: 35°f (350 ppm CaCO3)
Warning! Treated water can be heated to 75°C - 80°C, but above this

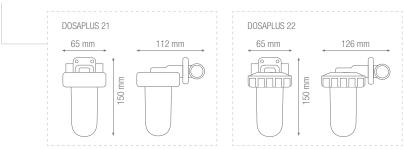
temperature the polyphosphate becomes gradually less effective.

TECHNICAL SPECIFICATIONS

Head:	oxic materials, si CW 602 N bras	S	table water	
0	nut: CW 602 N b	rass		
Cup: S				
O-ring	g: EPDM			
Plaad	valve: body in st	tainless steel	, O-ring in EPDM	
DIEEU	valve, bouy in s			
	,		, og <u>_</u> . b	
Bellov	vs: natural rubbe	er (NBR)	, e	
Bellov	,	er (NBR)		

CODE	MODEL	IN/OUT	AVERAGE FLOW RATE (I/h)	MAX FLOW RATE (I/h)
RE4050411	DOSAPLUS 21 2P FF	1/2"	1300	1800
RE4050412	DOSAPLUS 22 3P FF	1/2"	1300	1800





DOSAPLUS 21







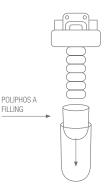
REFILLS INCLUDED

Poliphos A



Available in: - 2 refill skinpacks

- CODE RE5000055
- -12 refill packs
- CODE RE5000057



ACCESSORIES INCLUDED

-Y- wrench for Dosaplus 21



APLUS1-2

with brass head and female rotary fittings and rotating nuts FOR DOMESTIC BOILERS up to 35 KW

RE4050212 DOSAPLUS 2 3P DG 1/2"

DOSAPLUS 1 and DOSAPLUS 2 are proportional dosing units for quick refilling with POLIPHOS A. They are designed for installation directly at the point of use, under the boiler, to treat water with hardness below 35°f. A special brass head and rotary fittings allow these units to be installed either horizontally or vertically. Both models feature screws for adjusting the dosage of polyphosphates into the water. Designed for use with potable water.

OPERATING CONDITIONS

Maximum operating pressure: 8 bar (116 psi) Maximum operating temperature: 45°C (113°F)
Minimum operating temperature: 4°C (39.2°F) Total maximum hardness: 35°f (350 ppm CaCO3)
Warning! Treated water can be heated to 75°C - 80°C, but above this temperature the polyphosphate becomes gradually less effective.

TECHNICAL SPECIFICATIONS

Non-toxic materials, suitable for potable water						
Head: CW 602 N brass						
Ring nut: CW 602 N brass						
Cup: SAN	1					
O-ring: E	PDM					
Bleed val	ve: body in stainle	ss steel	. O-rina in EPDM			
	natural rubber (NE		,			
	ttings: CW 614 N	,				
0005	MODEL	IN /OUT				
			AVERAGE FLOW RATE (I/h)	MAX FLUW KATE (I/		
BE4050211	DOSAPLUS 1 2P DG	1/2"	1300	1800		

1300



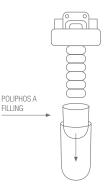
90°

Poliphos A



Available in:

- 2 refill skinpacks CODE RE5000055
- 12 refill packs
- CODE RE5000057

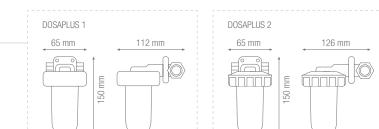


ACCESSORIES INCLUDED

-Y- wrench for Dosaplus 1



27 | Heating and DHW System Protection



DOSAPLUS 1

DIMENSIONS





1800





SCREW FOR ADJUSTING

DOSAGE

DOSAPLUS21TA-1TA

with longer head (DIMA version) and brass rotary fittings (female or with rotating nuts)

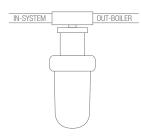
MAXIMUM VERSATILITY FOR EASY INSTALLATION

FOR DOMESTIC BOILERS up to 35 KW

DOSAPLUS 21TA AND DOSAPLUS 1TA are proportional dosing units for quick refilling with POLIPHOS A. They are designed for installation directly at the point of use, under the boiler, to treat water with a hardness below 35°f. A longer head (on the DIMA version) is available for difficult applications and for easier installation and maintenance in particularly tight spaces. Both models feature screws for adjusting the dosage of polyphosphates into the water. Designed for use with potable water.

OPERATING CONDITIONS

Maximum operating pressure: 8 bar (116 psi) Maximum operating temperature: 45°C (113°F) Minimum operating temperature: 4°C (39.2°F) Total maximum hardness: 35°f (350 ppm CaCO3)
Warning! Treated water can be heated to 75°C - 80°C, but above this temperature the polyphosphate becomes gradually less effective.




TECHNICAL SPECIFICATIONS

	,	suitable for potable water
_	CW 602 N bra	
Cup:	SAN - O-ring: E	PDM
Bleed	valve: body in s	stainless steel, O-ring in EPDM
	· · · · ·	
Bello	vs: natural rubb	ier (NBB)
	vs: natural rubb JT fittings: CW 6	

CODE	MODEL	IN/OUT	AVERAGE FLOW RATE (I/h)	MAX FLOW RATE (I/h)
RE4050415	DOSAPLUS 21TA 2P FF	1/2"	1300	1800
RE4050215	DOSAPLUS 1TA 2P DG	1/2"	1300	1800

DIMENSIONS



DOSAPLUS23-24

with plastic head and brass female rotary fittings **FOR DOMESTIC BOILERS up to 35 KW**

DOSAPLUS 23 and DOSAPLUS 24 are proportional dosing units for quick refilling with POLIPHOS A. They are designed for installation directly at the point of use, under the boiler, to treat water with hardness below 35°f. A special brass head and rotary fittings allow these units to be installed either horizontally or vertically. DOSAPLUS 23 is also equipped with a built-in by-pass lever that makes maintenance and refilling particularly easy. Designed for use with potable water.

OPERATING CONDITIONS

Maximum operating pressure: 8 bar (116 psi) Maximum operating temperature: 45°C (113°F)
Minimum operating temperature: 4°C (39.2°F) Total maximum hardness: 35°F (350 ppm CaCO3)
Warning! Treated water can be heated to 75°C - 80°C, but above this

temperature the polyphosphate becomes gradually less effective.

TECHNICAL SPECIFICATIONS

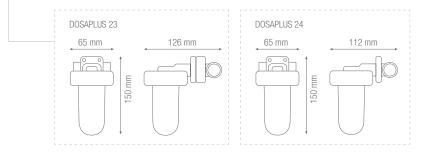
Non-toxic materials, suitable for potable water Head: reinforced polypropylene Cup: SAN O-ring: EPDM Bleed valve: body in stainless steel, O-ring in EPDM Bellows: natural rubber (NBR) IN/OUT fittings: CW 614 N brass						
CODE	MODEL	IN/OUT	AVERAGE FLOW RATE (I/h)	MAX FLOW RATE (I/h)		
RE4050413	DOSAPLUS 23 FF	1/2"	1300	1800		

1800

RE4050414 DOSAPLUS 24 FF 1/2" 1300

DIMENSIONS

DOSAPLUS 23



DOSAPLUS 24







POLIPHOS A

ACCESSORY INCLUDED

-Y- wrench



29 | Heating and DHW System Protection

DOSAPLUS3-4

with plastic head and brass rotary fittings **and rotating nuts FOR DOMESTIC BOILERS up to 35 KW**

DOSAPLUS 3 and DOSAPLUS 4 are proportional dosing units for quick refilling with POLIPHOS A. They are designed for installation directly at the point of use, under the boiler, to treat water with hardness below 35°f. A special brass head and rotary fittings allow these units to be installed either horizontally or vertically. DOSAPLUS 3 is also equipped with a built-in by-pass lever that makes maintenance and refilling particularly easy. Designed for use with potable water.

OPERATING CONDITIONS

Maximum operating pressure: 8 bar (116 psi) Maximum operating temperature: 45°C (113°F)
Minimum operating temperature: 4°C (39.2°F) Total maximum hardness: 35°f (350 ppm CaCO3)
Warning! Treated water can be heated to 75°C - 80°C, but above this

temperature the polyphosphate becomes gradually less effective.

TECHNICAL SPECIFICATIONS

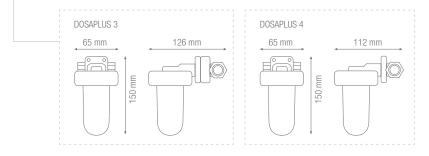
RE4050214 DOSAPLUS 4 DG

Non-toxic materials, suitable for potable water Head: reinforced polypropylene Cup: SAN O-ring: EPDM Bleed valve: body in stainless steel, O-ring in EPDM Bellows: natural rubber (NBR) IN/OUT fittings: CW 614 N brass					
CODE	MODEL	IN/OUT	AVERAGE FLOW RATE (I/h)	MAX FLOW RATE (I/h)	
RE4050213	DOSAPLUS 3 DG	1/2"	1300	1800	

1300

1800

DIMENSIONS



1/2"







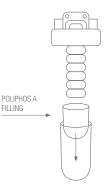






- 12 refill packs

CODE RE5000057



ACCESSORY INCLUDED



DOSAPLUS13-14



DOSAPLUS 13 and DOSAPLUS 14 are proportional dosing units for quick refilling with POLIPHOS A. They are designed for installation directly at the point of use, under the boiler, to treat water with hardness below 35°f. A special plastic head and plastic rotary fittings allow these units to be installed either horizontally or vertically. DOSAPLUS 13 is also equipped with a built-in by-pass lever that makes maintenance and refilling particularly easy. Designed for use with potable water.

OPERATING CONDITIONS

Maximum operating pressure: 8 bar (116 psi) Maximum operating temperature: 45°C (113°F)
Minimum operating temperature: 4°C (39.2°F) Total maximum hardness: 35°f (350 ppm CaCO3)
Warning! Treated water can be heated to 75°C - 80°C, but above temperature the polyphosphate becomes gradually less effective.

TECHNICAL SPECIFICATIONS

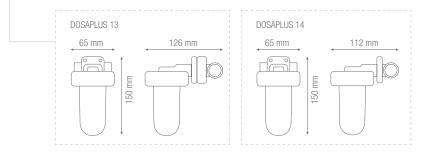
RE4050314 DOSAPLUS 14

Head: reir Cup: SAN O-ring: Ef Bleed valv Bellows: 1	PDM	oylene Iless steel NBR)	l, O-ring in EPDM	
CODE	MODEL	IN/OUT	AVERAGE FLOW RATE (I/h)	MAX FLOW RATE (I/h)
RE4050313	DOSAPLUS 13	1/2"	1300	1800

1300

1/2"

DIMENSIONS



BY-PASS LEVER

DOSAPLUS 13

DOSAPLUS 14



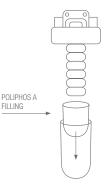


this

1800



REFILLS INCLUDED Poliphos A Available in: - 2 refill skinpacks CODE RE5000055 - 12 refill packs CODE RE5000057



ACCESSORY INCLUDED

-Y- wrench



31 | Heating and DHW System Protection

DOSAPLUS33 NEW

with 3 ports brass head FOR DOMESTIC BOILERS up to 35 KW

DOSAPLUS 33 is the new proportional dosing units for quick refilling with POLIPHOS A. They are designed for installation directly at the point of use, under the boiler, to treat water with hardness below 35°f. A special 3 ports head allows both in-line and 90° installation thanks to the included plug that closes the unused connection. DOSAPLUS 33 is also equipped with an inlet tap (shut-off valve) that blocks the flow of incoming water, simplifying maintenance operations. Designed for use with potable water.

OPERATING CONDITIONS

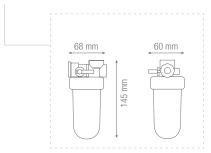
Maximum operating pressure: 8 bar (116 psi) Maximum operating temperature: 45°C (113°F) Minimum operating temperature: 4°C (39.2°F)
Total maximum hardness: 35°f (350 ppm CaCO3)
Warning! Treated water can be heated to 75°C - 80°C, but above this temperature the polyphosphate becomes gradually less effective.

TECHNICAL SPECIFICATIONS

Head:	CW 602 N bras	S		
Cup: S	SAN			
O-ring	: EPDM			
Bleed	valve: body in st	tainless steel, O-	ring in EPDM	
Bellow	s: natural rubbe	r (NBR)	0	

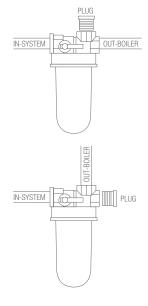
CODE MODEL IN/OUT AVERAGE FLOW RATE (I/h) MAX FLOW RATE (I/h) RE4050216 DOSAPLUS 33 1/2" 1300 1800

DIMENSIONS



DOSAPLUS 33

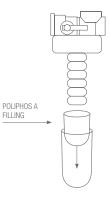








- 2 refill skinpacks
- CODE RE5000055
- 12 refill packs
- CODE RE5000057



ACCESSORY INCLUDED



DOSAPLUS 5N, 6N and 7N are proportional dosing units for quick refilling with POLIPHOS B. They are designed for installation at the point of entry into the system, to treat water with hardness below 35°f. A special head and rotary fittings in plastic or brass allow these units to be installed in horizontal or vertical pipes. The rotary fittings include pipe fittings and threaded ring nuts for easy installation. Designed for use with potable water. Maximum operating pressure: 8 bar (116 psi) Maximum operating temperature: 45°C (113°F) Minimum operating temperature: 4°C (39.2°F) Total maximum hardness: 35°f (350 ppm CaCO3) Warning! Treated water can be heated to 75°C - 80°C, but above this temperature the polyphosphate becomes gradually less effective. **TECHNICAL SPECIFICATIONS** Non-toxic materials, suitable for potable water Head: reinforced polypropylene Cup: PET. O-ring: EPDM 90° Bleed valve: body in stainless steel, O-ring in EPDM Bellows: natural rubber (NBR) Rotary fittings: Dosaplus 5 N-6 N: CW 617 N brass Dosaplus 7 N: reinforced nylon Flat seals: NBR RE4050500 DOSAPLUS 5N 3/4" BRASS 2500 3000 RE4050515 DOSAPLUS 6N 1" BRASS 3500 5000 RE4050520 DOSAPLUS 7N 3/4" PLASTIC 2500 3000 DOSAPLUS 7N 1" PLASTIC 3500 5000 DIMENSIONS DOSAPLUS 5N DOSAPLUS 6N DOSAPLUS 7N 164 mm 164 mm 168 mm 164 mm 172 mm 170 mm mm ШШ ШШ 208 1 208 208 **REFILL INCLUDED DOSAPLUS 5N** DOSAPLUS 7N Poliphos B 3/4" BRASS 3/4" / 1" PLASTIC CODE RE5000054 POLIPHOS B FILLING ACCESSORY INCLUDED -X- wrench **DOSAPLUS 6N**

OPERATING CONDITIONS

1" BRASS



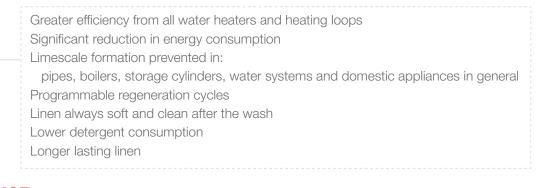


SAPLUS5N-6N-7N with plastic head and female rotary fittings in plastic and brass FOR DOMESTIC BOILERS up to 100 KW

WATER SOFTENERS for preventing limescale formation

EFFECTIVE TREATMENT for HARD WATER supplies

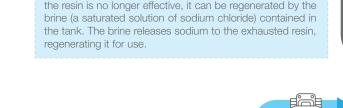
BENEFITS

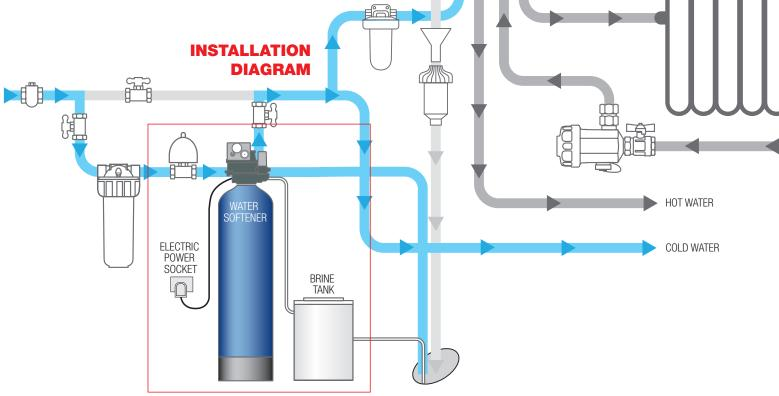


THE RANGE

JUPITER HELIOS EVO

Water softeners exchange calcium (Ca) and magnesium (Mg) ions for sodium (Na) ions as hard water passes through a bed of highly cationic resin. Hard water, rich in salts that form limescale, passes through the resin inside the cylinder and is softened ready for supply to the points of use. When the resin is no longer effective, it can be regenerated by the brine (a saturated solution of sodium chloride) contained in the tank. The brine releases sodium to the exhausted resin, regenerating it for use.





BOILER



With timed control valve

Legislative Decree 26/06/2015 makes the installation of a water softener like JUPITER ATL mandatory for:

- boilers of under 100 kW when water hardness exceeds $35^\circ\mathrm{f}$
- boilers of over 100 kW when water hardness exceeds $15^\circ\mathrm{f}$

These water softeners feature a separate resin cylinder and brine tank. Regeneration is controlled by a timed valve (ATL) that allows time and frequency to be set. Resin capacity ranges from a minimum of 10 to a maximum of 120 litres to meet the requirements of both domestic and larger applications. For larger capacities and industrial applications, see our complete range in the ATLAS FILTRI ENGINEERING catalogue.

OPERATING CONDITIONS

- NA- 1---
 - Maximum pressure: 6 bar (87 psi)
- Minimum pressure: 2 bar (29 psi)
- Maximum temperature: 50°C (122°F)
- Max. Fe concentration: 0.1 ppm
- Max. free chlorine concentration: 0.5 ppm
- Power supply: 12 V Power consumption: 8 W
- CODE
 MODEL
 VALVE
 IN/OUT
 RESIN
 CYCLE CAPACITY*
 SALT FOR
 FLOW RAT

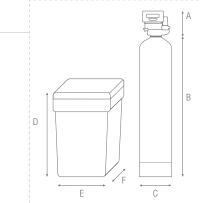
 AUTOTROL
 [I]
 [m³ X °f]
 REGENERATION [kg]
 [m³/h]

 NEA1000009
 JUPITER 10 ATL
 LOGIX 255/740
 3/4"
 10
 60
 1.5
 1.1

NEA1000009	JUPITER 10 ATL	LOGIX 255/740	3/4"	10	60	1.5	1.1	1.5	0.4
NEA1000010	JUPITER 15 ATL	LOGIX 255/740	3/4"	15	90	2,25	0,9	1,1	0,3
NEA1000011	JUPITER 30 ATL	LOGIX 255/740	3/4"	30	180	4,5	1,8	2,3	0,6
NEA1000012	JUPITER 50 ATL	LOGIX 255/740	1"	50	300	7,5	2,1	2,5	0,6
NEA1000013	JUPITER 70 ATL	LOGIX 255/740	1"	70	420	10,5	3	3,9	0,9
NEA1000014	JUPITER 100 ATL	LOGIX 268/740	1"	100	600	15	3,5	4,5	1,1
NEA1000015	JUPITER 120 ATL	LOGIX 268/740	1"	120	720	18	4,5	5,8	1,6

* Cycle capacity and flow rate values refer to a water supply with hardness of 30°f (300 ppm CaCO3), TDS of 500 ppm and temperature of 20° C.

DIMENSIONS



									WEIGHT
A									
	JUPITER 10 ATL	190	432	622	214	790	380	380	18
	JUPITER 15 ATL	190	898	1088	189	790	380	380	26
	JUPITER 30 ATL	190	897	1087	264	790	380	380	40
	JUPITER 50 ATL	190	1386	1576	264	825	565	565	63
	JUPITER 70 ATL	190	1398	1588	338	825	565	565	82
В	JUPITER 100 ATL	180	1674	1854	365	1105	565	565	112
	JUPITER 120 ATL	180	1671	1851	416	1105	565	565	120



ACCESSORY INCLUDED

Hardness test kit (drops) CODE NEA1015009



OPTIONAL ACCESSORIES

Manual by-pass for 255 valves CODE NEA1015120 Manual by-pass for 268 valves CODE NEA1015121



ATL chlorine generator for resin disinfection CODE NEA1015500



35 | Heating and DHW System Protection



With volumetric control valve

Legislative Decree 26/06/2015 makes the installation of a water softener like JUPITER AVL mandatory for:

- boilers of under 100 kW when water hardness exceeds 35°f
- boilers of over 100 kW when water hardness exceeds 15°f

These water softeners feature a separate resin cylinder and brine tank. Regeneration is controlled by a volumetric valve (AVL) that starts the regeneration cycle on the basis of actual water consumption (i.e. after a pre-determined volume of water has passed through) and also on the basis of resin capacity and water supply hardness. Resin capacity ranges from a minimum of 10 to a maximum of 120 litres to meet the requirements of both domestic and larger applications. For larger capacities and industrial applications, see our complete range in the ATLAS FILTRI ENGINEERING catalogue.

OPERATING CONDITIONS

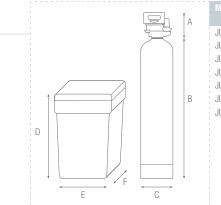
- Maximum propulsa 6 ba
- Maximum pressure: 6 bar (87 psi) Minimum pressure: 2 bar (29 psi)
- Maximum temperature: 50°C (122°F)
- Max. Fe concentration: 0.1 ppm
- Max. free chlorine concentration: 0.5 ppm
- Power supply: 12 V
- Power consumption: 8 W

		VALVE AUTOTROL			CYCLE CAPACITY* [m ³ X °f]	SALT FOR Regeneration [kg]		MAX FLOW RATE* [m ³ /h]	FLOW RATE Counter-Flow Wash
NEA1000026	JUPITER 10 AVL	LOGIX 255/760	3/4"	10	60	1.5	1.1	1.5	0.4
NEA1000027	JUPITER 15 AVL	LOGIX 255/760	3/4"	15	90	2,25	0,9	1,1	0,3
NEA1000028	JUPITER 30 AVL	LOGIX 255/760	3/4"	30	180	4,5	1,8	2,3	0,6
NEA1000029	JUPITER 50 AVL	LOGIX 255/760	1"	50	300	7,5	2,1	2,5	0,6
NEA1000030	JUPITER 70 AVL	LOGIX 255/760	1"	70	420	10,5	3	3,9	0,9
NEA1000031	JUPITER 100 AVL	LOGIX 268/760	1"	100	600	15	3,5	4,5	1,1
NEA1000032	JUPITER 120 AVL	LOGIX 268/760	1"	120	720	18	4,5	5,8	1,6

* Cycle capacity and flow rate values refer to a water supply with hardness of 30°f (300 ppm CaCO3), TDS of 500 ppm and temperature of 20° C.

DIMENSIONS

JUPITER AVL



10 AVL 190	432	622	214	790	380	380	18
15 AVL 190	898	1088	189	790	380	380	26
30 AVL 190	897	1087	264	790	380	380	40
50 AVL 190	1386	1576	264	825	565	565	63
70 AVL 190	1398	1588	338	825	565	565	82
100 AVL 180	1674	1854	365	1105	565	565	112
120 AVL 180	1671	1851	416	1105	565	565	120
	10 AVL 190 15 AVL 190 30 AVL 190 50 AVL 190 70 AVL 190 100 AVL 190 100 AVL 180	10 AVL 190 432 15 AVL 190 898 30 AVL 190 897 50 AVL 190 1386 70 AVL 190 1398 100 AVL 180 1674	10 AVL 190 432 622 15 AVL 190 898 1088 30 AVL 190 897 1087 50 AVL 190 1386 1576 70 AVL 190 1398 1588 100 AVL 180 1674 1854	10 AVL 190 432 622 214 15 AVL 190 898 1088 189 30 AVL 190 897 1087 264 50 AVL 190 1386 1576 264 70 AVL 190 1398 1588 338 100 AVL 180 1674 1854 365	10 AVL 190 432 622 214 790 15 AVL 190 898 1088 189 790 30 AVL 190 897 1087 264 790 50 AVL 190 1386 1576 264 825 70 AVL 190 1398 1588 338 825 100 AVL 180 1674 1854 365 1105	10 AVL 190 432 622 214 790 380 15 AVL 190 898 1088 189 790 380 30 AVL 190 897 1087 264 790 380 50 AVL 190 1386 1576 264 825 565 70 AVL 190 1398 1588 338 825 565 100 AVL 180 1674 1854 365 1105 565	10 AVL 190 432 622 214 790 380 380 15 AVL 190 898 1088 189 790 380 380 30 AVL 190 897 1087 264 790 380 380 50 AVL 190 1386 1576 264 825 565 565 70 AVL 190 1398 1588 338 825 565 565 100 AVL 180 1674 1854 365 1105 565 565



Hardness test kit (drops) CODE NEA1015009



OPTIONAL ACCESSORIES

Manual by-pass for 255 valves CODE NEA1015120 Manual by-pass for 268 valves CODE NEA1015121



ATL chlorine generator for resin disinfection CODE NEA1015500





Compact version for use in confined spaces

JUPITER CAB water softeners are ideal for use in domestic applications. These compact and elegant systems can be installed in apartments and family homes (up to 4/5 persons). In JUPITER CAB water softeners, the resin cylinder is installed inside the brine tank, making installation possible even in tight spaces. JUPITER CAB water softeners have a resin capacity ranging from 4.5 to 30 litres. Available in a timed version (JUPITER CAB ATL), a volumetric version (JUPITER CAB AVL) and an even smaller version (MINICAB), also with timed and volumetric regeneration, these softeners are ideal for installation at points of use in bars, restaurants and offices to protect individual appliances.

OPERATING CONDITIONS

Maximum pressure: 6 bar (87 psi) Minimum pressure: 2 bar (29 psi) Maximum temperature: 50°C (122°F) Max. Fe concentration: 0.1 ppm Max. free chlorine concentration: 0.5 ppm Power supply: 12 V Power consumption: 8 W

CODE	MODEL	VALVE AUTOTROL	IN/OUT	RESIN [1]	CYCLE CAPACITY* [m ³ X °f]	SALT FOR Regeneration [kg]		MAX FLOW RATE* [m ³ /h]	FLOW RATE Counter-Flow Wash
NEA1000001	JUPITER CAB 05 ATL								
	MINICAB	LOGIX 255/740	3/4"	4,5	25	0,75	0,4	0,6	0,4
NEA1000002	JUPITER CAB 10 ATL	LOGIX 255/740	3/4"	10	60	1,5	1,1	1,5	0,4
NEA1000003	JUPITER CAB 15 ATL	LOGIX 255/740	3/4"	15	90	2,25	0,9	1,1	0,3
NEA1000004	JUPITER CAB 30 ATL	LOGIX 255/740	3/4"	30	180	4,5	1,8	2,3	0,6
							-		

CODE		VALVE AUTOTROL			CYCLE CAPACITY* [m ³ X °f]	SALT FOR Regeneration [kg]			FLOW RATE Counter-Flow Wash
NEA1000005	JUPITER CAB 05 AVL	AUTOTHUL			fur v il	NEGENERATION [Kg]	[iii /ii]	fur við	GOUNTER-FLOW WASH
	MINICAB	LOGIX 255/760	3/4"	4,5	25	0,75	0,4	0,6	0,4
NEA1000006	JUPITER CAB 10 AVL	LOGIX 255/760	3/4"	10	60	1,5	1,1	1,5	0,4
NEA1000007	JUPITER CAB 15 AVL	LOGIX 255/760	3/4"	15	90	2,25	0,9	1,1	0,3
NEA1000008	JUPITER CAB 30 AVL	LOGIX 255/760	3/4"	30	180	4,5	1,8	2,3	0,6

* Cycle capacity and flow rate values refer to a water supply with hardness of 30°f (300 ppm CaCO3), TDS of 500 ppm and temperature of 20° C.

DIMENSIONS



37 | Heating and DHW System Protection

HELIOSEVO NEW

Low salt and water consumption single-body softener **NEW DESIGN with advanced electronics**

HELIOS EVO series water softeners deliver significant savings thanks to PROPORTIONAL REGENERATION: an evolved electronic control system regulates water and salt consumption on the basis of water consumption by the user. The control unit maintains settings even in the event of a power failure, ensuring that the unit continues to operate efficiently when power is restored. The display is multilingual and energy saving (it turns off after 5 minutes of non-use). Inlet and outlet hardness can be set; the valve automatically adapts the cycle make the most of system capacity. Resin capacity ranges from a minimum of 11 to a maximum of 27 litres of resin, making these units ideal for domestic and small professional applications. Special models can be designed and made to provide larger capacities and meet the needs of industrial applications.

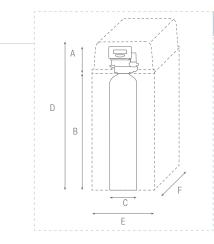
OPERATING CONDITIONS

,
Maximum pressure: 6 bar (87 psi) - Minimum pressure: 2 bar (29 psi) Maximum temperature: 50°C (122°F)
Max. Fe concentration: 0.1 ppm
Max. free chlorine concentration: 0.5 ppm
Power supply: 12 V
Power consumption: 8 W

CODE	MODEL	VALVE			CYCLE CAPACITY* [m ³ X °f]	SALT FOR Regeneration [kg]	FLOW RATE* [m ³ /h]	MAX FLOW RATE* [m ³ /h]
NEA1000220	HELIOS EVO CAB 11 UF	CLACK UF	3/4"	11	66	1,7	1,2	1,4
NEA1000221	HELIOS EVO CAB 16 UF	CLACK UF	3/4"	16	96	2,4	1,7	2,2
NEA1000222	HELIOS EVO CAB 22 UF	CLACK UF	3/4"	22	132	3,3	1,3	1,6
NEA1000223	HELIOS EVO CAB 27 UF	CLACK UF	3/4"	27	162	4,1	1,6	1,9

* Cycle capacity and flow rate values refer to a water supply with hardness of 30°f (300 ppm CaCO3), TDS of 500 ppm and temperature of 20° C.

DIMENSIONS



MODEL	A [mm]	B [mm]	C [mm]	D [mm]	E [mm]	F [mm]	WEIGHT [kg]
HELIOS EVO CAB 11 UF	180	432	214	730	320	510	15
HELIOS EVO CAB 16 UF	180	771	182	730	320	510	20
HELIOS EVO CAB 22 UF	180	771	206	1080	320	510	31
HELIOS EVO CAB 27 UF	180	771	232	1080	320	510	36



ACCESSORIES INCLUDED

Hardness test kit (drops) CODE NEA1015009



CODE NOT CONTROL CO

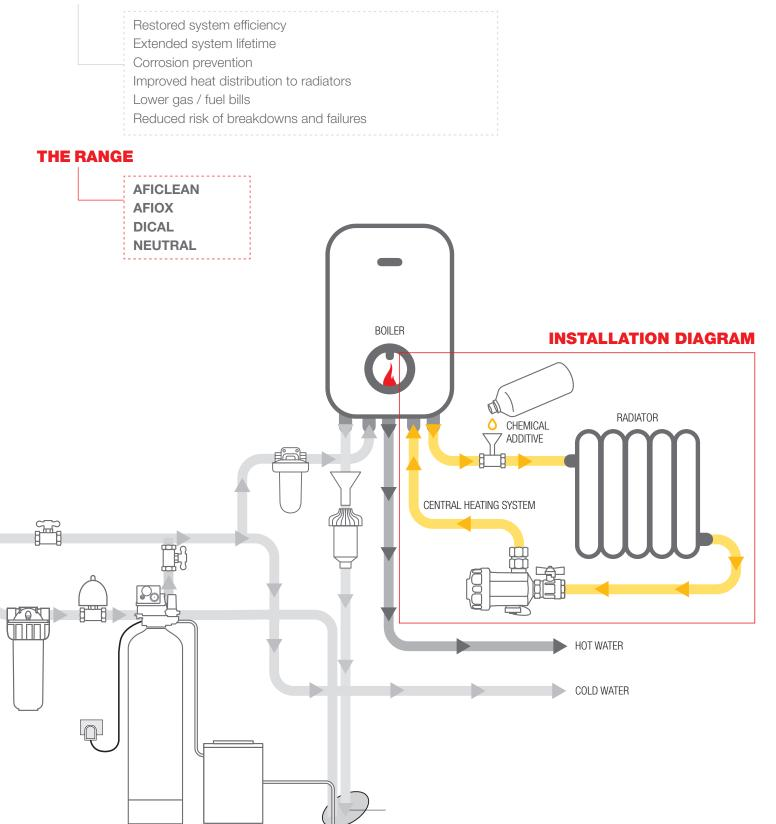
Chemical products

Aficlean Afiox Dical Neutral Poli<u>phos L</u>



Protect the pipes of heating loops against fouling and corrosion

BENEFITS





Corrosion inhibitor with bactericidal agent FOR PROTECTING HEATING SYSTEMS

AFICLEAN contains inhibiting salts that prevent the build-up of fouling and also protect pipes against oxidation and corrosion by forming a protective film over the inside walls of heating and cooling system pipes. AFICLEAN also contains an effective biocidal agent that prevents or dramatically reduces proliferation of algae and bacteria that can obstruct normal circulation through the system.

INSTRUCTIONS FOR USE

• Add at least 1 or 2 litres of product for every 100 litres of circulating water to achieve a slightly alkaline pH (between 8 and 9).
 Quantities must be adjusted to suit the system and the types of metal it is made from, and must also be determined on the basis of water supply hardness, purity (the absence of corrosive ions) and operating temperature.
 Adding too much does not cause damage but merely wastes product. Use in conjunction with a good quality anti-freeze to add anti-corrosive action.
 Always conform to the requirements of UNI-CTI 8065/89 or BS 7593/92, which establish treatments and characteristics of water in water heaters, super-heated water and low pressure steam heating systems for maximum efficiency, safety and energy saving.

PACKAGING

PACKAGING	- 1/5 litre can.
CODE	DESCRIPTION
NEA2500025	AFICLEAN - 1 It corrosion inhibitor with bactericidal agent
NEA2500006	AFICLEAN - 5 It corrosion inhibitor with bactericidal agent

WARNINGS

Causes skin irritation. May cause an allergic skin reaction. Wear protective clothing, gloves, and eye/face protection. IF ON SKIN: Wash with plenty of soap and water. IF IN EYES: Rinse cautiously with water for several minutes. Remove contact lenses if present and easy to do. Continue rinsing. If skin irritation or rash occurs: Get medical attention. If eye irritation persists: Get medical attention. Take off contaminated clothing and wash it before reuse. Contains: 1,2- benzisothiazol-3 (2H)-one.V





Anti-sludge, anti-algae additive - **concentrated** bactericidal sludge dispersant **FOR MAINTAINING HEATING SYSTEMS**

An anti-corrosion product for all kinds of multi-metal and plastic systems (disperses sludge and limescale, cleans heating systems). AFIOX keeps limescale and other deposits in suspension. AFIOX does not contain chromates in conformity to current legislation (Law 152/2006). It contains an effective biocidal agent that prevents or dramatically reduces proliferation of algae and bacteria that can obstruct normal circulation through the system.

INSTRUCTIONS FOR USE

- Drain all circulating water from the system to eliminate as much impurity as possible. Measure the volume of drained water by means of a litre counter in order to dilute the product correctly.
 - Add AFIOX to the circulating water to a strength of 2 3%.
 - Run the boiler at normal power for 15 20 days depending on the age of the system. Use a HYDRA HOT self-cleaning filter to protect the boiler.
- If the product cannot be circulated (new boiler fitted or no boiler), use the dedicated CLEAR pump and dose the product to a strength of 3 4% of the circulating water. Circulate for at least 3 6 hours, or until the water leaves the system clean.
- Drain the water and backwash the system with water or with water and AFIFER at 2% if significantly oxidated.
- Drain the system and flush thoroughly, then fill the system again, adding the correct percentage of AFICLEAN anti-corrosion filming agent and, if necessary, AFIGEL to protect the system against frost.

PACKAGING

PACKAGING	- 1/5 litre can.
CODE	DESCRIPTION
NEA2500005	AFIOX - 1 It sludge and algae dispersant
NEA2500021	AFIOX - 5 It sludge and algae dispersant

WARNINGS

May cause an allergic skin reaction. Causes serious eye irritation. Avoid breathing mist/vapours/spray Wear protective clothing, gloves, and eye/ face protection.

IF ON SKIN: Wash with plenty of soap and water.

IF IN EYES: Rinse cautiously with water for several minutes. Remove contact lenses if present and easy to do. Continue rinsing. If skin irritation or rash occurs: Get medical attention. If eye irritation persists: Get medical attention. Take off contaminated clothing and wash it before reuse. Contains: 5-chloro-2-methyl-2H-isothiazol-3-one, 2-methyl-2H-isothiazol-3-one, 1,2-benzisothiazol-3(2H)-one.







Descaling agent for heating systems FOR MAINTAINING HEATING SYSTEMS

This scale inhibitor and dispersant is suitable for various applications: removing rust and corrosion from metal structures, removing lime or silica scale from pipes, water heater circuits and heating loops, pickling concrete and eliminating traces of oxidation from various metals, especially steel, copper and cast iron.

INSTRUCTIONS FOR USE

,	
 Dilute DICAL in an acid resistant container (PVC or polyethylene) to a strength of 10 - 20% of total liquid volume (i.e. 10 - 20 litres of product to every 100 litres of water). Always add the water to DICAL and not vice- versa. 	
 Colour changes from an initial pink-violet to orange-yellow when the acid loses its effectiveness. 	
 If the colour remains pink when more acid is added, descaling is complete. 	
 Complete descaling can also be deduced from the fact that no more carbon dioxide bubbles are formed. 	
 Open the pump bleeders to allow any gas produced to dissipate. Flush out the system with NEUTRAL neutralising agent. 	

PACKAGING

PACKAGIN	G - 10 litre can.
CODE	DESCRIPTION
NEA2500008	DICAL - descaling agent for heating systems

WARNINGS

May irritate respiratory tract. Causes severe skin burns and eye damage. Avoid breathing dust/fume/gas/mist/vapours/spray. Use only outdoors or in a well-ventilated area. Wear protective clothing, gloves, and eye/face protection.

IF SWALLOWED: Rinse mouth. Do NOT induce vomiting.

IF ON SKIN (or hair): Take off immediately all contaminated clothing. Rinse skin with water/shower.

IF IN EYES: Rinse cautiously with water for several minutes. Remove contact lenses if present and easy to do. Continue rinsing. Immediately call a POISON CENTER or doctor/physician. Take off contaminated clothing and wash it before reuse. Keep container tightly closed and in a well-ventilated area. Contains: hydrochloric acid <25%.

DICAL





Neutralises residual acidity FOR MAINTAINING HEATING SYSTEMS

Neutralises residual water acidity after the descaling of heating systems, heat exchangers, radiators, etc. with DICAL. Prepares the system for subsequent treatment with AFICLEAN anti-corrosion agent (filming agent and corrosion inhibitor with biocide). Ensure conformity to environmental protection standards.

INSTRUCTIONS FOR USE

	 Dilute the product in an acid resistant container (PVC or polyethylene). Add NEUTRAL to the water in a proportion between 1 in 10 and 1 in 50 depending on the level of residual acidity. Fill the solution into the system using the dedicated pump. Circulate the solution through the system at least two times. Measure the pH with the litmus paper (ideal pH is 6.5-7.5). If necessary, add more NEUTRAL to complete the neutralisation process. Once the water is completely neutralised, drain the system and refill with water and AFICLEAN.
DOSING	
	Dilute NEUTRAL in a proportion between 1 in 10 and 1 in 50 depending on the level of residual acidity. Use the litmus paper supplied in the pack to measure pH. Acidity is completely neutralised when the litmus paper no longer changes colour.
PACKAGING	·

PACKAGING -	5 litre can.	
CODE	DESCRIPTION	
NEA2500023	NEUTRAL - neutraliser for residual acidity	

WARNINGS

Causes severe skin burns and eye damage - Do not breathe dust/fume/ gas/mist/vapours/spray - Wear protective clothing, gloves, and eye/face protection. IF SWALLOWED: Rinse mouth. Do NOT induce vomiting.

IF ON SKIN (or hair): Take off immediately all contaminated clothing. Rinse skin with water/shower.

IF IN EYES: Rinse cautiously with water for several minutes. Remove contact lenses if present and easy to do. Continue rinsing - Immediately call a POISON CENTER or doctor/physician. Contains sodium hydroxide.

NEUTRAL



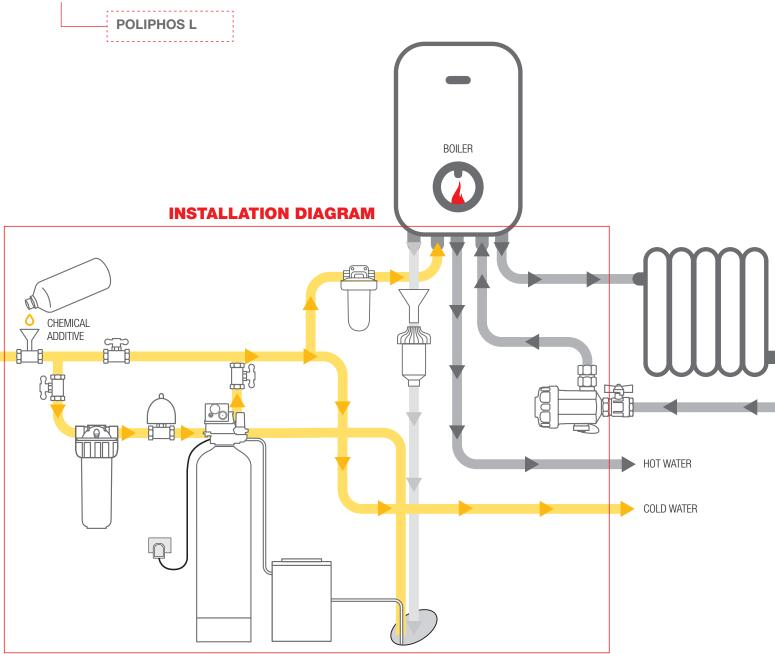


Protect the pipes of water heater circuits against fouling

BENEFITS

Const	nt system efficiency	
Extend	ed system lifetime	
Improv	ed heat exchange efficiency	
Improv	ed heat distribution	
Lower	gas / fuel bills	
Reduc	ed risk of breakdowns and failures	
Corros	on prevention	

THE RANGE





A scale and corrosion inhibitor FOR THE PROTECTION OF WATER HEATING SYSTEMS

POLIPHOS L is a mix of food-grade polyphosphates in a ready-to-use solution for the treatment of hard water up to 30°f. POLIPHOS L is formulated in conformity to Legislative Decree 31 of 2 February 2001 establishing the quality requirements for water intended for human consumption. The raw materials from which the product is formulated conform to the requirements of UNI EN 1212:2005 governing the use of sodium and calcium polyphosphates in the treatment of water intended for human consumption. POLIPHOS L effectively inhibits corrosion and limescale formation in domestic hot and cold water production and distribution systems.

INSTRUCTIONS FOR USE

BENEFITS	 Add POLIPHOS L upstream from the hot water system, boiler or heat exchanger, using a system proportional to the water flow rate. Correct concentration depends on water hardness and heating temperature. Use POLIPHOS L at a concentration between 5 and 60 g/m³ (equivalent to 0.4 - 4.7 ppm of P₂O₅) depending on water hardness and temperature.
	POLIPHOS L keeps heat exchangers, pipes, taps and other hot water system components liable to scaling clean and efficient. It also prevents scale formation in open non-recirculating cold water

systems. The product is particularly suitable for the reconditioning of old systems suffering from corrosion and scale.

PACKAGING

PACKAGINO	a - 25 litre can.	
CODE	DESCRIPTION	
NEA2500018	POLIPHOS L - scale and corrosion inhibitor	

WARNINGS

,	,	
	Avoid contact with skin.	
	n case of contact with eyes, rinse immediately with plenty of water and	
	seek medical advice.	
	Wear protective gloves and eye/face protection.	





ഗ്രാവ



ATLAS FILTRI S.r.I. Via Pierobon, 32 - 35010 Limena (PD) Italy Tel. +39.049.76.90.55 Fax +39.049.76.99.94 www.atlasfiltri.com

ATLAS FILTRI is a registered trademark of ATLAS FILTRI S.r.I. Unauthorised use of the registered trademark is strictly forbidden and may lead to legal action. All images and text are the property of ATLAS FILTRI S.r.I. Designs and specifications are liable to change without notice.